SET LAUFEN PRO S

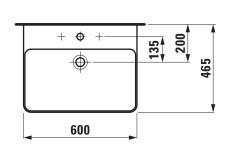
Countertop basin 81096.3

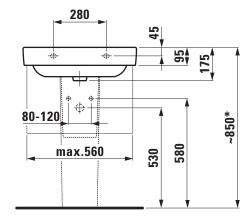


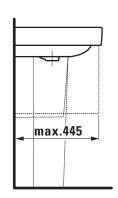


Order no.	81096.3	Accessories excl.	Siphon cover, order no. 81996.3
Certified to	EN 31		(3 tap holes not possible)
Dimensions	600 x 465 mm		Pedestal, order no. 81996.2
Inside dimensions		Mounting acc. excl.	Mounting set M10 x 140 mm,
of the basin	555 x 310 mm		order no. 89988.2
Specification	Charge 104 – 1 centre tap hole	Colours	see colour table
Special specification	Charge 108 – 3 tap holes	SPECIFICATION TEXT	
	Charge 109 – without tap hole	Countertop basin LAUFEN PRO S, sanitary ceramic	
	Charge 111 – 1 centre tap hole, without overflow	EN 31, dimensions 600 x 465 mm, angular	
	Charge 112 - without tap holes, without overflow	1 centre tap hole	
	Charge 136 – 3 tap holes, distance 8 inches	Special feature: overflow channel glazed	
	Charge 142 - without tap hole, without overflow	Further options / accessories: Surface refinement LCC (only white),	
	and without open drain	3 tap holes, without tap holes, 1 tap hole without overflow, without tap	
	Charge 156 - 1 centre tap hole, without overflow	holes and overflow, 3 tap holes distance 8 inches, without tap holes/	
	and without open drain	overflow and open drain, 1 tap hole/without overflow and open drain,	
	Charge 158 - 3 tap holes, without overflow	3 tap holes without overflow, siphon cover, pedestal, bathtubs, furniture	
Weight	17,0 kg	Order no. 81096.3	

TECHNICAL DRAWINGS / S 1 : 20







^{* =} Effective height must be fixed according to the height of the pedestal.

